#### Set II

#### HAY HISTORIAS QUE CONMUEVEN. ¿CUÁL ES LA TUYA?

STORIES THAT MOVE: WHAT'S YOURS?



Ages: 15 - 18 years old



Difficulty: intermediate



4 partners



**Duration:** 5 sessions



Tags: diversity, discrimination, tolerance, emotions, disinformation, critical

spirit

#### **DESCRIPTION OF THE ACTIVITY:**

Throughout this activity, students focus on how the media faces or spreads prejudices and stereotypes. In the TwinSpace forum, students share what type of discrimination they have experienced, witnessed or are concerned about. One of the ideas that a peer has shared in the forum is chosen to be illustrated and, finally, the partners create an online magazine with all the contributions.

#### **OBJECTIVES:**

- 1. To encourage students to think about diversity and discrimination, and the role of the media and/or social media
- 2. To detect and fight against disinformation by providing students and teachers with opportunities to promote a critical spirit
- 3. To improve the ability to show empathy and respect by actively participating in social development and improvement

#### **KEY COMPETENCES AND CROSSCUTTING THEMES:**

- Digital competence
- Linguistic competence
- Social and civic competences
- Learning how to learn

- Consumer education
- Media education

#### **CURRICULAR CONTENT:**

- Interculturality and media consumption
- Data analysis
- Creative spoken, written and visual expression

#### **INCLUSIVITY:**

When accessing media: understanding, being critical and judging to fight against social injustice and media clichés. Understanding different points of view and choices. Showing empathy and creating a sense of community through digital communication.

#### **EXPECTED FINAL PRODUCTS / RESULTS:**

- Digital magazine
- Posters to display on each school's eTwinning bulletin board

#### **CARRYING OUT THE ACTIVITY**



#### **Preparation**

**Step 1:** Each participating teacher creates a profile for each student in the TwinSpace.



Tutorial: How to invite students to TwinSpace

#### Step 2:

One of the teachers creates a TwinSpace page entitled 'Discrimination:
 International Teams' and posts a link to a collaborative word cloud (using AnswerGarden or a similar tool)

Tteachers group up the students into mixed international teams, one team per each participating teacher, and the document with said distribution is uploaded to the page. Each teacher coordinates one of the teams and stimulates the activities.

 Teachers invite students to add terms and expressions about different types of discrimination in the wordcloud. Teachers choose the terms that stand out the most in the cloud to name the international teams.



Tutorial: How to create an activity page on TwinSpace



### **DISCRIMINATION: INTERNATIONAL TEAMS** INTERNATIONAL TEAMS We are going to work in international teams from now on. Answer the question to know the topics that our teams are interested in. are some examples of discrimination? Submit Type your answer here... 20 characters remaining physical appearance sanophobis colour cultural gender sexism Job social stereotypes sexual orientation Now that we have the topics, we will join an international team Student Schoo Facilitator Name Team 1 Race, cultural Team 2 Sexual Orientation, Gender discrimination

TwinSpace 1

**Activity: Stories that Move** 

#### Step 3: Watching short videos

One of the participating teachers creates a new page in the TwinSpace entitled 'Stories that Move', and includes the explanations of the activity as well as a TwinBoard called 'Illustrate your partners' ideas', which will be used later on to share results.

Teachers invite students to watch <u>videos</u> about personal experiences of young Europeans who have been discriminated against.

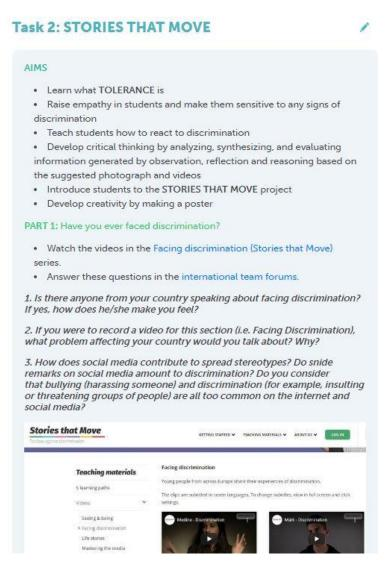


Tutorial: How to add a TwinBoard (second part of the video)

<u>Stories that Move</u> Didactic material offered by the *Anne Frank House* and partners (includes an online tool with five different itineraries)



**TwinSpace** 



TwinSpace 2

#### Step 4: 1st Part. Discussion threads in the TwinSpace Forum

After watching the videos, students share their emotions in international forums. To do this, one of the participating teachers creates a forum in the TwinSpace called 'Facing Discrimination', in which international teams communicate and interact by answering questions proposed in the first part of the 'Stories that Move' page. Examples of questions include, 'How do you feel when someone talks about discrimination?' or 'What topic would you choose to talk about discrimination?'... Each participating teacher moderates and creates a discussion thread for each international team with an

identifying title (eg. Team 1: Race, Team 2: Sexual Orientation, Gender discrimination, etc.) and includes guidelines for appropriate language.



Tutorial: How to create a Forum in TwinSpace

TwinSpace

3

#### **Facing discrimination**

Answer these questions: 1. Is there anyone from your country speaking about facing discrimination? If yes, how does he/she make you feel? 2. If you were to record a video for this section (i.e. Facing Discrimination), what problem affecting your country would you talk about? Why? 3. How does social media contribute to spread stereotypes?

#### **Team 4: Disabilities**

Answer these questions: 1. Is there anyone from your country speaking about facing discrimination? If yes, how does he/she make you feel? 2. If you were to record a video for this section (i.e. Facing Discrimination), what problem affecting your country would you talk about? Why? 3. How does social media...

intervenciones

#### Team 3: Stereotypes

Answer these questions: 1. Is there anyone from your country speaking about facing discrimination? If yes, how does he/she make you feel? 2. If you were to record a video for this section (i.e. Facing Discrimination), what problem affecting your country would you talk about? Why? 3. How does social...

intervenciones

## Team 2: Sexual Orientation, Gender discrimination

Answer these questions: 1. Is there anyone from your country speaking about facing discrimination? If yes, how does he/she make you feel? 2. If you were to record a video for this section (i.e. Facing Discrimination), what problem affecting your country would you talk about? Why? 3. How does social media...

intervenciones

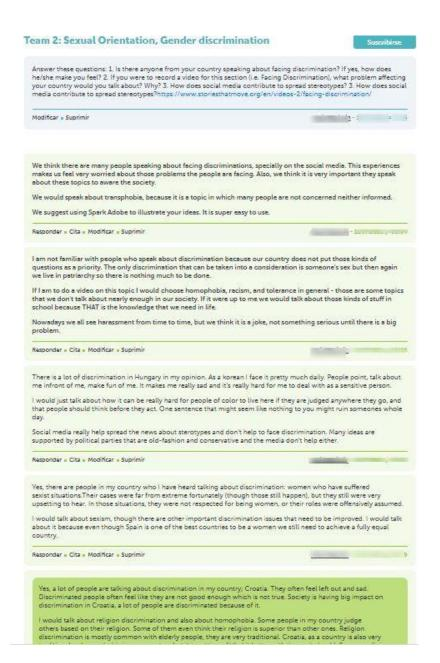
#### Team 1: Race, cultural discrimination

Answer these questions: 1. Is there anyone from your country speaking about facing discrimination? If yes, how does he/she make you feel? 2. If you were to record a video for this section (i.e. Facing Discrimination), what problem affecting your country would you talk about? Why? 3. How does social...

#### TwinSpace 3

TwinSpace

4



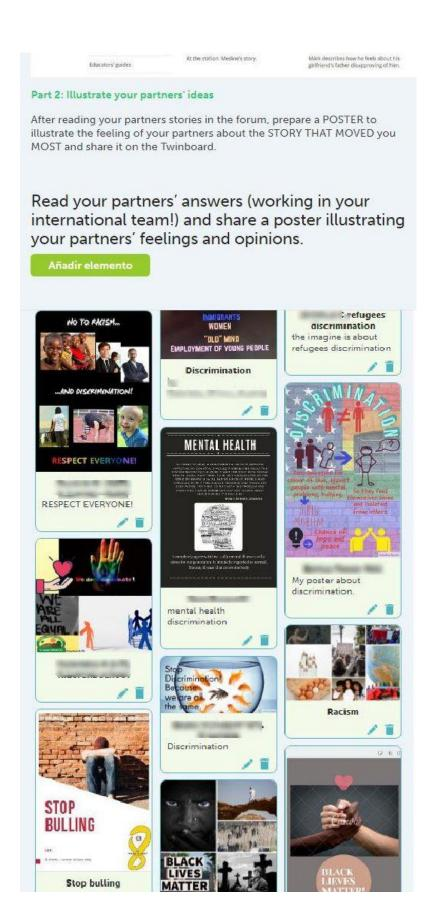
#### TwinSpace 4

#### Step 5: 2<sup>nd</sup> Part. Illustrating ideas

Each student chooses an idea presented by a partner in the international forum that has moved them, and illustrates it to create a poster, which is later shared on the <a href="TwinBoard">TwinBoard</a> called 'Illustrate your partners' ideas' that was previously created in step 3.

The following tools can be used:

Adobe Spark, Canva or other similar tools



TwinSpace 5

#### Step 6: Dissemination

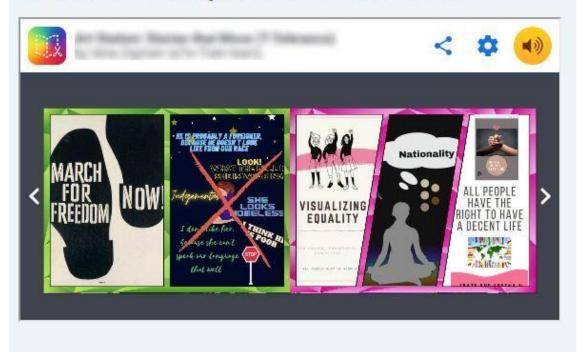
One of the participating teachers shares a collaborative link to create an online magazine (using <u>Book Creator</u> or a similar tool) with all the posters inserted on the TwinBoard. Once it is finished, it is posted to the 'Stories That Move' page. The posters are also displayed on each partner school's eTwinning bulletin board.



Elige una de las historias que más te ha conmovido para ilustrarla con imágenes y crear un póster que recoja la idea y sentimientos de una persona de tu equipo.

# RESULTS

International eBook of the posters created after interacting with our partners. We illustrated the ideas they shared in the international forums.



TwinSpace 6



TWINSPACE TOOLKIT / 2.0 EXTERNAL TOOLS:

TwinSpace: forum, TwinBoard



#### Other tools:

- AnswerGarden or similar
- Stories that Move or similar
- Adobe Spark or similar
- <u>Canva</u> or similar
- Book Creator or similar